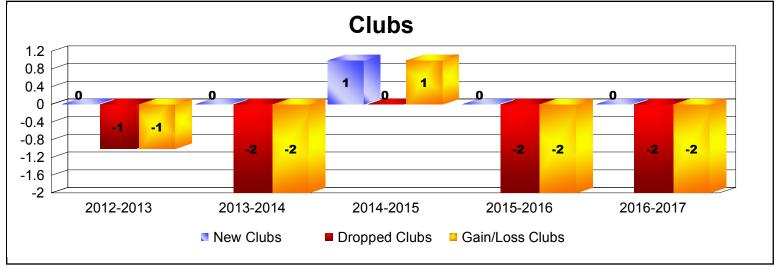
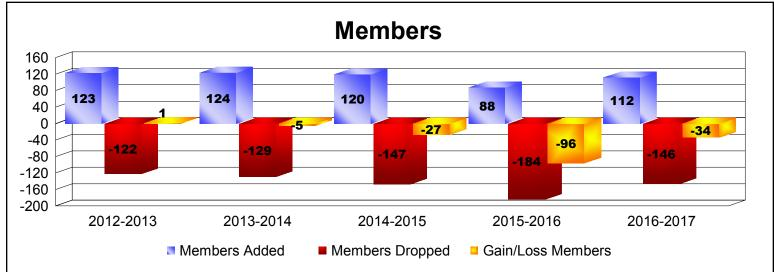
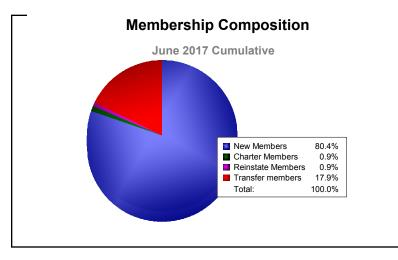
District 202 D

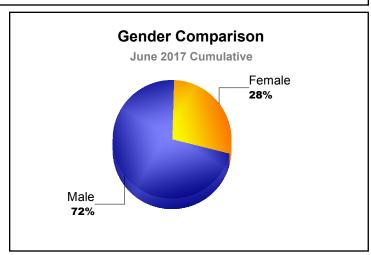
As of June 2017 Cumulative

Year	New Clubs	Dropped Clubs	Gain/ Loss Clubs	New Members	Charter Members	Reinstate Members	Transfer Members	Total Member Added	Total Members Dropped	Gain/ Loss Members
2012-2013	0	-1	-1	95	5	2	21	123	-122	1
2013-2014	0	-2	-2	113	2	0	9	124	-129	-5
2014-2015	1	0	1	84	20	1	15	120	-147	-27
2015-2016	0	-2	-2	75	1	0	12	88	-184	-96
2016-2017	0	-2	-2	90	1	1	20	112	-146	-34
Average	0	-1	-1	91	6	1	15	113	-146	-32









MBR0065 Page 1 of 1 7/21/2017 12:50:00PM